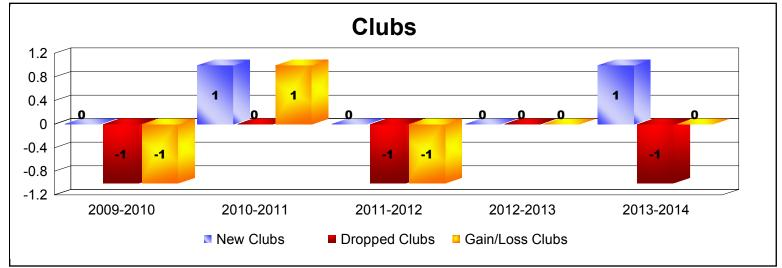
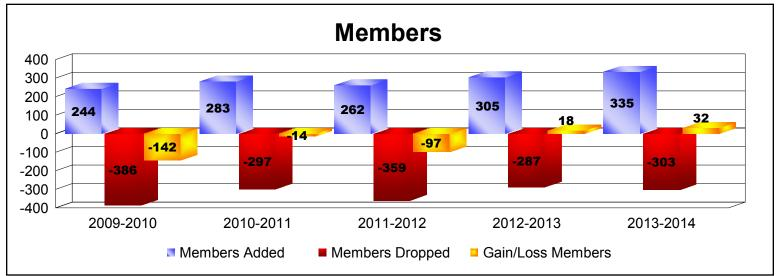
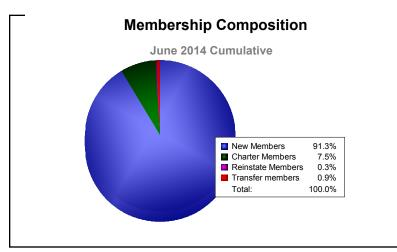
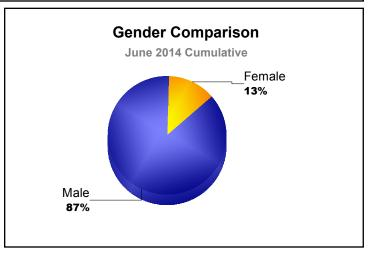
District 336 B As of June 2014 Cumulative

Year	New Clubs	Dropped Clubs	Gain/ Loss Clubs	New Members	Charter Members	Reinstate Members	Transfer Members	Total Member Added	Total Members Dropped	Gain/ Loss Members
2009-2010	0	-1	-1	238	0	1	5	244	-386	-142
2010-2011	1	0	1	252	24	6	1	283	-297	-14
2011-2012	0	-1	-1	260	0	1	1	262	-359	-97
2012-2013	0	0	0	292	0	1	12	305	-287	18
2013-2014	1	-1	0	306	25	1	3	335	-303	32
Average	0	-1	0	270	10	2	4	286	-326	-41









MBR0065 Page 1 of 1 9/2/2014 12:30:44PM